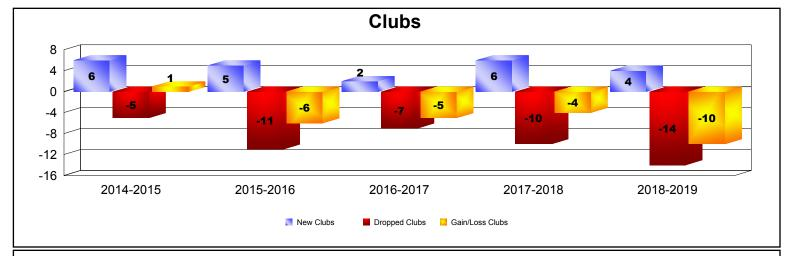
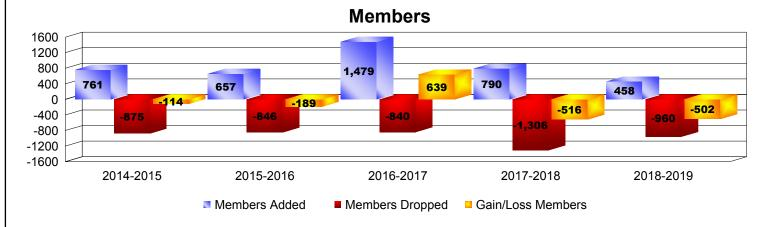
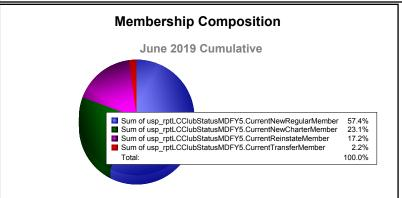
Multiple District F

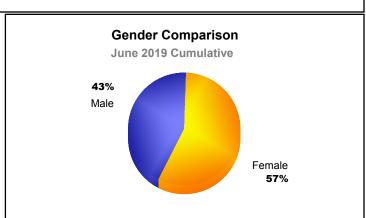
As of June 2019 Cumulative

Year	New Clubs	Dropped Clubs	Gain/ Loss Clubs	New Members	Charter Members	Reinstate Members	Transfer Members	Total Member Added	Total Members Dropped	Gain/ Loss Members
2014-2015	6	-5	1	481	207	63	10	761	-875	-114
2015-2016	5	-11	-6	458	132	56	11	657	-846	-189
2016-2017	2	-7	-5	1319	74	73	13	1479	-840	639
2017-2018	6	-10	-4	477	198	103	12	790	-1306	-516
2018-2019	4	-14	-10	263	106	79	10	458	-960	-502
Average	5	-9	-5	600	143	75	11	829	-965	-136









MBR0065 Page 1 of 1 10/3/2019 3:03:14PM